CoreLogic

Trestle[™] For Technology Providers

Contents

Introduction	2
Trestle Subscriptions	
Product Manager	9
Product Information	
Data Feed Information	
Add RESO Data Feed	
Credential Manager	14
Add a RETS Data Feed	
Account Manager	20
User Manager	
Connections	25
Connection Manager	
Connection Details	
Connection Details	
Fees	
Contracts	
Adding contracts	
Adding a New Connection	
E-Signature Processing	
Data Feed Inception	
Declined Connections	
Transport Mechanisms	40
Web API	40
Service Model	41
Search	41
RETS Sample Search Query	
&Format=COMPACT	
&Query=(ModificationTimestamp=2016-01-01%2B),(MIs Status=E xpired),(ListPrice=200000-300000)	
Query Fields by Data Type	
Decimal	
Date Time	
Boolean	
String	
Lookup	
Multiple Selection Lookup	
Query Logical Operations	
Examples	44
Data Feeds	
Your Feedback Wanted	45

Introduction

Trestle[™] is a real estate data delivery and productivity solution. Trestle powers governed distribution of RESOcompliant and Trestle Direct listing data.

With Trestle, Technology Providers such as yourself can subscribe to Trestle, undertake the simple configuration required to use the service, and begin making connections to license listing content from Multiple Listing Organizations.

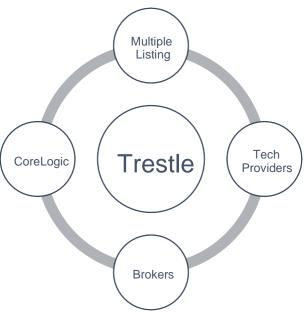
This guide provides specific instructions to:

- O Subscribe to Trestle
- O Configure your Product(s)
- O Configure your Account
- Make <u>Connections</u> to license content from Multiple Listing Organizations

This document also reviews guidelines to access to listing content via the WebAPI, as well as data contained in the initial RESO-compliant data feeds offered by RETS and/or WebAPI.

Let's get started!

<Top>

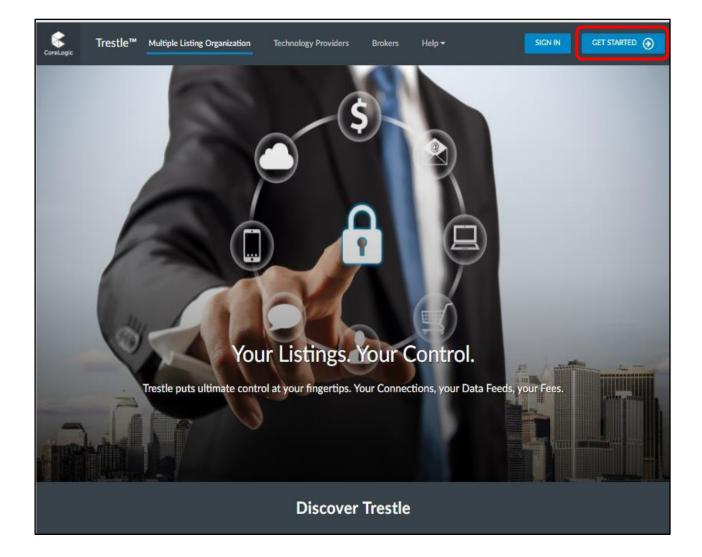


Trestle Subscriptions

Your organization must subscribe to Trestle to undertake configuration and commence making Connections to license listing data. Trestle subscriptions are month to month, and there is no cost until one or more Connections to license data are approved. Trestle service fees can be accessed <u>here</u>.

Please follow the instructions below to subscribe to Trestle. Before you begin, please review the instructions to ensure you have gathered all the information required to successfully complete the process.

O Go to https://trestle.corelogic.com/_and click on "Get Started".



O Select your business type as "Technology Provider". To continue, click the **Select** button appearing inside the Technology Provider box.

CoreLogic	Trestle™		
Sub	scribe to Trestle		CANCEL
•	Business Type		
	elect your type of business.		
	Multiple Listing Organization	Technology Provider	
	Trestle makes it easy for Multiple Listing Organizations to manage data relationships with security and precision.	Trestle makes it easy to get connected with Multiple Listing Organizations to get your products up and running.	
	SELECT	SELECT	
		oreLogic'	
		nc. All rights reserved. Privacy	

• Enter your **Primary Contact Information**. As the person completing the subscription forms, you are probably the Primary Contact who will be responsible for general administration of your organization's Trestle account.

PLEASE NOTE: The Primary Contact must be someone from your organization who has the authority to approve the Trestle subscription agreement on behalf of your company. If that is not you, please be prepared to provide that person's contact information instead.

To enhance security, a strong password is required. Note that your password must contain at least one uppercase letter, one lowercase letter, one number, and one special character (such as # or @).

When you have entered all the required Primary Contact Information, click Nex	When v	vou have	entered all	the required	l Primarv	Contact	Information.	click Next
---	--------	----------	-------------	--------------	-----------	---------	--------------	------------

ScoreLogic Trestle™		Help 👻 SIGN IN
Primary Contact Information	1	Step 2 of 4
Please enter the primary contact informa	tion. This person will be responsible for managing connections.	
FIRST NAME *		
LAST NAME *		
JOB TITLE		
PRIMARY PHONE *		
MOBILE PHONE		
IMPORTANT: This email a	ddress will be required to login to Trestle, and will be used for all communications	
EMAIL ADDRESS *		
	ax 50 characters, minimum 1 Uppercase letter, 1 lowercase letter, 1 number, 1 special ng: @ % + \ / ' ! # \$ ^ 2 : , () [] [] = `&< >])	
CONFIRM PASSWORD *		
	Please send me emails regarding Trestle news and updates.	
EMAIL OPT-IN *	O YES @ NO	
	CANCEL	
	CoreLogic	
	© 2018 Corelogic, Inc. All rights reserved. Legal Privacy	
	eeBer 1 street	

Enter your **Company Information**. Be prepared to enter the full legal name of your corporation, as well as the state of incorporation.

Please also enter the signatory name, title, and email address of the person in your company who will execute data license agreements with Multiple Listing Organizations via Trestle. This will typically be the chief executive officer of your company, but might be another officer of your company.

When	vou have	entered	all the re	auired	Company	y Information,	click Next
VVIICII	you nuve	Childrea		yuncu	Company	y millormation,	UNION NEAL.

CoreLogic Trestle™			Help 🔻 SIGN IN
Company Information Please enter your Company information.			Step 3 of 4
COMPANY NAME *			
STREET ADDRESS (LINE 1) *			
STREET ADDRESS (LINE 2)			
CITY*			
COUNTRY *	United States ~		
STATE/PROVINCE *	Alabama v		
ZIP / POSTAL CODE *			
FAX			
Please enter the individual wh	o will execute data licenses.		
SIGNATORY NAME *			
SIGNATORY TITLE *			
SIGNATORY EMAIL *			
STATE/PROV OF INCORPORATION *	Alabama ~		
PREVIOUS	CANCEL	NEXT	
	© 2018 Corelogic, Inc. All rights res	erved	
	Legal Privacy		

After you complete the above step, Trestle will send an email to the Primary Contact containing a link to the activate your subscription.

Trestle™	Help -	SIGN IN
Thank you for initiating the Trestle subscription process! We will send you an email soon notifying you that your Trestle account has been er	nabled.	
© 2018 Corelogic, Inc. All rights reserved.		
Legal Privacy		

O Please click the Trestle link in your email to activate your account.

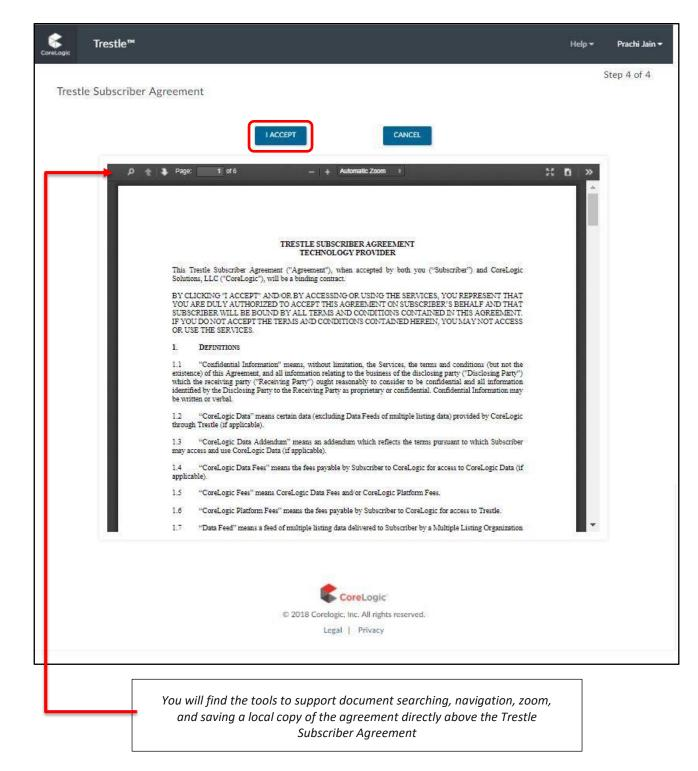
CoreLogic	Trestle™	Multiple Listing Service	Technology Providers	Brokers	Help -		SIGN IN
Tha	nk you for activatio	ng your account. Please <mark>click l</mark>	nere to Log in to complete yo	our subscription	to Trestle.		
			4	CoreLogic			
			© 2018 Corelo	gic, Inc. All right	s reserved.		
			Leg	gal Privacy			

Login with your email address and previously set password.

CoreLogic	Trestle™	Help - SIGN IN
	Login	
	USER NAME (YOUR EMAIL ADDRESS)	
	PASSWORD (CASE SENSITIVE)	
	REMEMBER ME?	
	SIGN IN CANCEL	
	Forgot your password?	
	Don't have an account? SIGN UP NOW	
	CoreLogic'	
	© 2018 Corelogic, Inc. All rights reserved.	
	Legal Privacy	

Trestle will display the subscription agreement after your login. Please click I Accept to accept the Trestle Subscription Agreement.

Welcome aboard!



<Top>

Product Manager

The Product Manager enables you to enter one or more products for which you may seek to license listing content via Trestle. To make Connections via Trestle and ultimately license listing content from a multiple listing organization, you must enter at least one product.

.

• Click on the "Products" tab in the top navigation

Product Manager Create and manage the products/services that use th	e data resources available from Trestle.				
10 × RECORDS PER PAGE		Status - All 🛛 💙	SEARCH		
PRODUCT NAME	DATA FEED - DELIVERY METHOD		STATUS		
	Click Add to enter the details for y	our product.			
No records to show				Previous	Ne
ADD					
DDA					
ADD					
DDA					

O To add your first product, please click Add. Entering a product has two distinct tasks:

- + Enter Product Information
- + Enter Data Feed Information

Trestle™ Connec	tions Products	Account -	Help 🔻			۵.	Prachi Jain •
Product Manager							
Create and manage the produ	cts/services that use the o	data resources a	available from Trestle.		SEARCH		
10 ~ RECORDS PER PAGE				Status - All 💙	SLARCH		
PRODUCT NAME	IŁ	DATA FEED - DI	ELIVERY METHOD		STATUS	u.	
		Click A	dd to enter the details for yo	our product.			
No records to show						Previous	Next
ADD							
			CoreLogic'				
		© 2018	8 Corelogic, Inc. All rights res	enved			
				JET VEG.			
			Legal Privacy	Set Yest.			

Product Information

Enter the following product information:

- O Product Name
- O Product URL/Location with which actual services are associated ➤ Product Description
 - The product description is important as it's visible to Trestle subscribers who wish to learn more about your solution. Consider it free marketing!
 - When you initiate a Connection with a Multiple Listing Organization, the product description is automatically inserted into the data license agreement generated by Trestle. A deficient description could cause a multiple listing organization to decline your connection if it believes the product use and audience are inadequately explained.
- O Product Type indicating if your product is a Web, Desktop or Mobile solution
- O Product Status indicating whether the product is In Development or In Production
- **O** <u>NOTE:</u> Product Active field is automatically updated by Trestle; it appears for informational purposes only.

When the product information has been entered, you may click "Add RESO Data Feed" or "Add RETS Data Feed" to associate one or more data feeds to the product. Clicking Add automatically saves the product information you already entered. However, if you choose to add a data feed later and do not click Add, please be sure to click Save.

Lastly, Multiple Listing Organizations typically require a separate data license for each product using their listing content. As a result, Trestle does not permit a single Connection to cover multiple products.

CoreLogic	Trestle™ Conr	ections	Products Account - Help -					Prachi Jain
			Add/Edit Product Enter the details for your product and the	ven add RESO and/or Multiple L	isting RETS Data Fe	veds.		
			PRODUCT NAME *			URL / LOCATION *		
			PRODUCT DESCRIPTION *					
			PRODUCT TYPE *	PRODUCT STATUS *				
			Desktop	n Development	Υ.			
			PRODUCT ACTIVE *					
			RESO Compliant Data Feeds				ADD RESO DATA FEED	
			TRESTLE DATA FEED		ID	PASSWORD		
			Multiple Listing Organization RETS	Data Feeds			ADD RETS DATA FEED	
			MULTIPLE LISTING ORGANIZATION	DATA FEED	ID	PASSWORD		
					CLOSE	SAVE		
					-	Logic		
				¢2	2018 Corelogic, Inc. Legal F			

Data Feed Information

Trestle currently supports the following data feeds:

- ➢ RESO Compliant Data Feeds
 - + IDX via RETS and/or API
 - ✤ IDX Plus via RETS and/or API
 - ✤ VOW via RETS and/or API
 - ✦ Statistics via RETS and/or API
 - + <u>NOTE</u> IDX includes solely active listings and the related, relevant fields. IDX Plus is distinguished from IDX simply by the availability of sold listings and the addition of related fields.
- O Matrix Native RETS Data Feeds
 - IDX and IDX Plus via RETS
 - + Listing data via API with Trestle Direct
 - + <u>NOTE</u> These feeds allow a Technology Provider to request a data feed directly to the Matrix server.

While Data Feeds such as IDX and IDX Plus are delivered in a unified and consistent manner across all multiple listing organizations, please recognize that individual multiple listing organizations may further refine their own Data Feeds via Trestle by suppressing access to certain fields.

To view details on how to connect to either of the data feeds see below

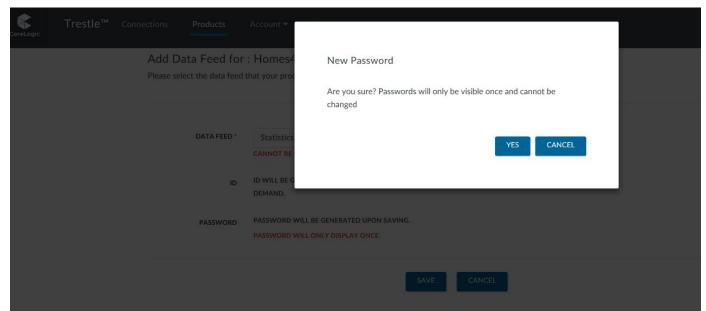
Add RESO Data Feed

After clicking "Add RESO Data Feed", select the feed you would like to connect to. Both the feed ID and feed password will be assigned upon creation.

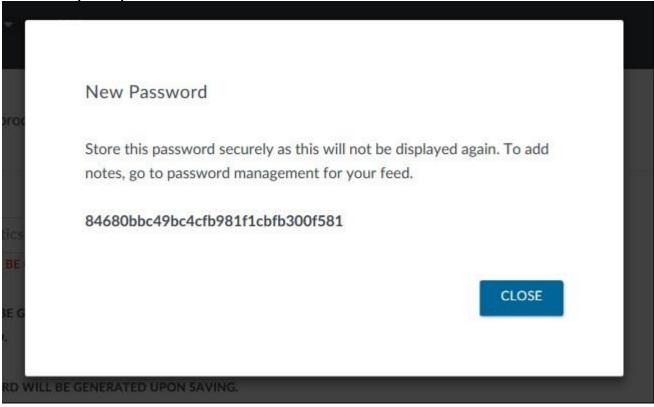
- O Select a Data Feed from the drop-down list
- O Click Save button
- **O** You will be prompted confirm and be reminded passwords will not be visible or retrievable after feed creation

CoreLogic	Trestle™	Connections	Products	Account 🗸	Help -
		Add Da	ata Feed for	: Test Vend	dor Feed
		Please sel	lect the data feed	that your produc	uct supports and enter the reqired credential information.
			DATA FEED *	-Select Data	ta Feed-
				CANNOT BE CH	HANGED AFTER SAVING.
			ID	ID WILL BE GEN DEMAND.	NERATED UPON SAVING AND WILL BE VIEWABLE ON
			PASSWORD		ILL BE GENERATED UPON SAVING. ILL ONLY DISPLAY ONCE.
					SAVE CANCEL
					© 2018 Corelogic, Inc. All rights reserved. Legal Privacy

When you are done associating a Data Feed to your Product, click **Save**. After you save you will be prompted to confirm and prepare to save your secure password.



***Your password will appear temporarily with enough time to save in a secure place. After that it will no longer be visible or retrievable. Passwords currently default to expire after one year and will need to be reset upon expiration.



Once a feed has been associated, an additional password and other functions can be added from the credential manager, found within the product manager.

Credential Manager

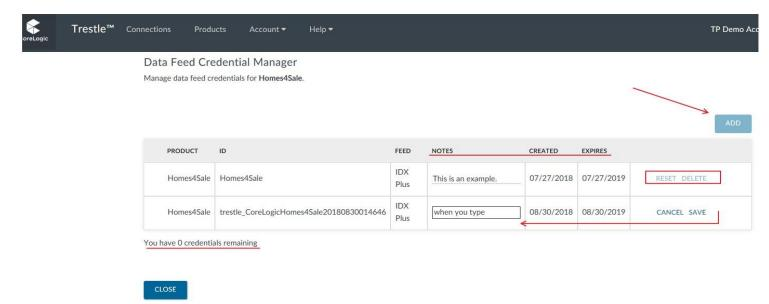
Navigate to product manager > scroll down to feed you'd like to manage or review > select manage > from there make changes and additions as needed.

Within the Credential Manager a user can:

- **O** Review the credential id associated with a product/feed combination
- O Add notes per credential
- **O** View creation and expiration date
- O Reset or Delete a password
- **O** Add additional credentials (maximum of two per product/feed combination)

rrestle™ Co	nnections Products Account • Help •		TP Demo A
	RESO Compliant Data Feeds		ADD RESO DATA FEED
	TRESTLE DATA FEED	GI	
	IDX Plus - WebAPI	Homes4Sale	Manage
	IDX - WebAPI	Faboo Sites	Manage
	IDX - RETS	This Rocks	Manage
	IDX Plus - WebAPI	trestle_CoreLogicHomes4Sale20180830014646	Manage
	IDX Plus - RETS	trestle_CoreLogicHomes4Sale20180913122935	Manage
	Statistics - RETS	trestle_CoreLogicHomes4Sale20181015112612	Manage
	VOW - RETS	trestle_CoreLogicHomes4Sale20181025065124	Manage
	IDX - RETS	trestle_CoreLogicHomes4Sale20181127015707	Manage

Credential Management Page



Add a RETS Data Feed

Adding a RETS feed is much like creating a new connection it will be connecting to MLOs offering their Native data via Matrix.

• After clicking "Add RETS Data Feed", **Select** a Multiple Listing Organization whose data feed you want to connect to. Only Multiple Listing Organizations which have Native RETS feeds enabled will be displayed for Selection

ScoreLogic Trestle™ Co	nnections Products Account + Help +				FstTPII LstNm -	CoreLogic
	Connect QATPII Product 02 to a Multiple Listing Organization Step 2 - Select a Multiple Listing Organization					
	10 v RECORDS PER PAGE	State - All	~	SEARCH		
	MULTIPLE LISTING ORGANIZATION	15				
	Brian MLO, irvine, CA			SELECT		
	DG MLO Services, Rancho Cordova, CA			SELECT		
	Native MLO, Native, NC			SELECT		
	NotSmirl MLS, Knoxville, TN			SELECT		
	QA MLO IPV4, Knoxville, TN			SELECT		
	QA MLO IPV6, Knoxville, TN			SELECT		
	RugerMLS, Whitsett, NC			SELECT		
	VineetJ_Company, New York, NY			SELECT		
	Whitsett MLS, Whitsett, NC			SELECT		
	Showing 1 to 9 of 9 records			Prev	ious 1 Next	
	CANCEL					
	© 2018 CoreLogic. © 2018 Corelogic, Inc. All rights reserved Legal Privacy	ł.				

• Clicking **Select**, will display the Native RETS data feeds made available for connection by the Multiple Listing Organization. **Select** the feed you wish to connect to.

Trestle™	Connections	Products	Account -	Help 🔻						FstTPII LstNm -	CoreLogic
	Connect (Step 3 - Select		uct 02 to No	otSmirl MLS							
	10 × RE	CORDS PER PAGE							SI	EARCH	
	DATA	FEED	45	DELIVERY		SETUP FEE		FEE / PERIOD			
	NotS	imirl Native IDX		RETS		111111.00		111111111.00 / Yearly		SELECT	
	NotS	imirl Native IDX2		RETS		99999.00		99999.00 / Monthly		SELECT	
	Showing 1 t	to 2 of 2 records								Previous 1 Next	
	CANCE	EL									
				© 20	18 C	orelogic, Inc. All righ	ts res	served.			
						Legal Privacy					

Click Preview Contract for selected Data Feed if you wish to inspect the data license itself.

oreLogic	Trestle™	Connections	Products	Account -	Help -			FstTPII LstNm 🔻	CoreLogic
		Connect QA Step 4 - Review f		duct 02 to I	NotSmirl MLS				
		LIQUIDATED	DAMAGES:	\$111,111.00					
		CHANGE NOTI	CE PERIOD:	30 Days					
			SETUP FEE:	\$111,111.00					
		Pricing Plan The plan and fe		with this data fe	ed are outlined below.				
		PLAN NA	ME		PLAN DESCRIPTION / TERMS		PRICE	FREQUENCY	
		Not the	Default Plan		Regular Fee		\$111,111,111.00	Yearly	
					CANCEL	PREVIEW CONTRACT			
					\$	CoreLogic'			
					© 2018 Corelog	ic, Inc. All rights reserved.			

CoreLogic Trestle™ Connections Products Account ▼ Help ▼	Prachi Jain 🔻
Connect HomeSold to *****Austin MLS (SAMPLE DATA)***** Step 6 - Review and Connect.	
CANCEL	
P Page: 1 of 6 → + Automatic Zoom ÷	X Di »
DATA ACCESS AGREEMENT (TRESTLE)	
This Data Access Agreement ("Agreement") is entered into between ****Austin MLS (SAMPLE DATA) ***** ("Multiple Listing Organization"), a(n) North Carolina corporation or company, and XYZ ("Technology Provider"), a(n) California corporation or company, and is effective as of the date of the last signature below ("Effective Date").	
The parties agree as follows:	
1. DEFINITIONS	
1.1 "Authorized Broker" means a Participant identified in any Broker Authorization Form between said Participant and Multiple Listing Organization.	
1.2 "Broker Authorization Form" means the separate form by which Multiple Listing Organization authorizes Technology Provider to provide the Product to a specified Authorized Broker. For the avoidance of doubt, (i) a Broker Authorization Form may be entered into on and/or after the Effective Date of this Agreement, and (ii) there may be multiple Broker Authorization Forms throughout the course of this Agreement.	
1.3 "Listing Data" means the multiple listing data specified in Exhibit A.	
1.4 "Participant" means a participant of Multiple Listing Organization, as defined in the Policies.	
1.5 "Policies" means the Rules and Regulations and any operating policies of Multiple Listing Organization, as may be amended from time to time.	
1.6 "Product" means Technology Provider's product or service identified at Exhibit A.	
1.7 "Trestle" means CoreLogic's platform that aggregates multiple listing data and facilitates access and distribution of the Listing Data.	
2. Ownership	
Technology Provider acknowledges that ownership and use rights relating to copyrights in the Listing Data are defined in the Policies. Technology Provider shall not challenge or take any action inconsistent with Multiple Listing	•
© 2018 Corelogic, Inc. All rights reserved.	
Legal Privacy	

Click Connect if the data license agreement is satisfactory and you wish to proceed.

Once you click Connect, your request will be sent to the MLO and a contract will be emailed to you for eSignature.

CoreLogic	Trestle™	Connections	Products	Account •	Help 🔻			Prachi Jain 🔫
	Connect to a Your request to con A contract will be e You will not have ad	nect with *****Aus mailed to you for y	stin MLS (SAMPL our eSignature.	E DATA)***** ha		nection request.		
					ок	ĸ		
						gic		
				© 2018	B Corelogic, Inc. All I	rights reserved.		
					Legal Priva	acy		

• These simple steps enable to you initiate a RETS data feed Connection with a Multiple Listing Organization with speed and assurance.

As pictured here, the Product Manager displays the Data Feed you newly associated with the product, along with any other Data Feeds you previously associated.

10 V RECORDS PER PAGE	er rices chat use	the data resources available from Trestle.	Status - All	↓ SEARC	сн
PRODUCT NAME	1E	DATA FEED - DELIVERY METHOD	14		
HomeSold		No Configured Data Feeds!		In Development	Edit
Magic Widget		IDX - RESO DD 1.5 - RETS , IDX Plus - RESO DD 1.5 - RETS		In Production	Edit
CL 1 41 0 CO 1					Previous 1 Next
Showing 1 to 2 of 2 records					

Notice the highlighting on the first configured product as pictured here. Trestle warns you when no Data Feed has been associated with that product, which precludes any possibility of using that product to

Connect with a multiple listing organization. Click Edit to modify the product and Add an associated Data Feed.

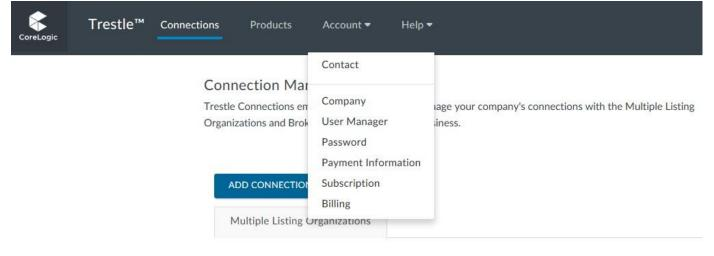
Please also note that a Multiple Listing Organization may not choose to support a Data Feed for which your product is configured. You are welcome to add as many Data Feeds as you wish to your product, but please recognize that is your responsibility to manage use of multiple Data Feeds through your implementation. Trestle enables you to **Delete** a Product that is no longer relevant, provided it has no associated Data Feed or active Connection.

<Top>

Account Manager

Some account information is furnished during the subscription process. The Account Manager enables you to control that and other information about your organization that is vital for the operation of Trestle. Specifically, you can manage:

- **O** Contact for the individual managing Trestle on behalf of your organization.
- **O Company** conveys information about your company to Multiple Listing Organizations and Brokers who may wish to connect via Trestle.
- **O** User Manager allows the individual managing Trestle to create additional users for their Trestle account. Hence, allowing multiple members to have access to the TP's Trestle account.
- **O** Password to change or update your Trestle credentials.
- **O** Payment Information manages credit card data for fees that are payable to CoreLogic for use of Trestle or to Multiple Listing Organizations for data access.
- O Subscription to review the Trestle subscription agreement.
- O Billing to view charges via receipt or statements processed by CoreLogic and your connected MLOs



Again, we encourage all subscribers to provide a thoughtful description of their company and to incorporate a logo. The dimensions of a logo for use on Trestle should not exceed 128 x 128.

User Manager

MLOs and Technology Providers can now create additional users for their Trestle account. This will allow multiple staff members to have access to the MLO/TP's Trestle account.

To create an additional user for your account, complete the following steps: Select "User Manager" from the "Account" Menu.

Trestle™	Connections	Products	Account - He	elp -							TP Demo Acc
	User	Manager	Contact								
	Add ar	nd manage users	Company	Organi	ization. User will be invited to Trestle by e	mail	and they can	begin (performing tasks	within	your account.
	AD	D USER	User Manager								
	10	10 v RECORDS PER	Password Payment Information Subscription	on	SEARCH						
		USER'S NAME	Billing	EMAIL		11	ROLE	11	STATUS	11	
		TP Demo Accour	nt	trestle.	.demotp@gmail.com		Owner		Pending		Edit
	Showi	ng 1 to 1 of 1 reco	ords							f	Previous 1 Next

• Once in the User Manager, click on "Add User".

10 V RECORDS PER PAGE			SEARCH	
USER'S NAME	EMAIL	ROLE	STATUS II	
Prachi Jain	prachi_jain_@hotmail.com	Owner	Active	Edit
Showing 1 to 1 of 1 records			F	Previous 1 Nex

Complete the required User Information for the new user and click "Save".

CoreLogic Trestle™ Co	onnections Products	Account -	Help -		40	Prachi Jain 🔫
Add/Edit User Info	ormation					
Enter the new user's inform	mation. A Trestle invitation wi	Il be sent to this e	mail address giving the u	ser permission to access this Multi	ple Listing Account.	
FIRST NAME *	Jen					
LAST NAME *	Jackson					
EMAIL *	psasale@gmail.com					
ROLE	Admin					
			CANCEL SAVE			
			CoreLogic			
		© 2018	Corelogic, Inc. All rights	reserved.		
			Legal Privacy			

Your newly added user will now appear in the User Manager. Trestle will also send an email invitation with a secure link, to invite the new user to join Trestle. New Users will have a "Pending" status until they have clicked on the secure link and accepted the Trestle Subscription Agreement. The original creator of the account will have the role of "Owner". All other additional users will have the role of "Admin".

⊘ Yo	 You have successfully added an Admin to your Trestle account. An email invitation has been sent to psasale@gmail.com 									
ADD	JSER									
10 ~	RECORDS PER PAGE						SEARCH			
U	SER'S NAME	ti.	EMAIL	п	ROLE	II STATUS	11			
P	achi Jain		prachi_jain_@hotmail.com		Owner	Active		Edit		
Je	n Jackson		psasale@gmail.com		Admin	Pending		Edit		
Showing	1 to 2 of 2 records						Pre	evious 1	Ne	

You can edit the status and role of a user by selecting "Edit" for the user.

GreLogic Trestle™ Con	nections Products	Account -	Help 🕶		43	Prachi Jain 🔻
Add/Edit User Information		be sent to this e	mail address giving the us	er permission to access this Multiple	Listing Account.	
FIRST NAME*	Jen					
LAST NAME *	Jackson					
EMAIL *	psasale@gmail.com					
ROLE	Admin		~			
STATUS	Active		~			
			CANCEL SAVE	I		
		© 2018	Corelogic, Inc. All rights r	eserved.		
			Legal Privacy			

There are 2 roles a user can have: Admin and Owner. Admins and Owners can access all the function of Trestle, except only Owners can create and manage other users. To change the role of a user, select either Admin or Owner from the Role dropdown. NOTE: There can only be one account owner. Changing a user's role to Owner will remove the owner role from the current owner and replace it with an admin role.

CoreLogic Trestle™ C	Connections Products	Account -	Help 🔻		4 <mark>3</mark>	Prachi Jain 🔫
Add/Edit User Int		II be cont to this s	mail address siving the u	or permission to accord this Multiple.	listing Assount	
Enter the new user's info	rmation. A frestie invitation wi	If be sent to this e	email address giving the u	ser permission to access this Multiple I	Listing Account.	
FIRST NAME *	Jen					
LAST NAME *	Jackson					
EMAIL *	psasale@gmail.com					
ROLE	Admin		~			
STATUS	; Admin Owner					
			CANCEL SAVE			
		© 2018	Corelogic, Inc. All rights	reserved.		
			Legal Privacy			

To suspend a user's account, change the user's status from Active to Suspended. NOTE: Only the Owner has access to this function.

GreLogic Trestle™ Co	onnections Products	Account -	Help •		4 3	Prachi Jain 🔻
Add/Edit User Info Enter the new user's infor		be sent to this ema	il address giving the use	er permission to access this Mult	iple Listing Account.	
FIRST NAME *	Jen					
LAST NAME *	Jackson					
EMAIL *	psasale@gmail.com					
ROLE	Admin		~			
STATUS	Active		~			
	Active Suspended			1		
		© 2018 Co	relogic, Inc. All rights re Legal Privacy	served.		

Payment Information

Please note that Payment Information is processed through and stored by a 3rd party company specializing in secure e-commerce services. Trestle does not store such confidential data in any manner.

The data required to support e- commerce is solely determined by our e-commerce provider, Stripe. If you wish to review Stripe's terms of service, please click here.

CorreLogic Trestle™ Connections	Products Account Help		Д <mark>3</mark>	Prachi Jain 🔻
Payment Information				
Trestle needs the following information to a	utomatically charge your company for provided services			
CREDIT CARD TYPE *	Visa 🗸 🗢 📼			
CREDIT CARD NUMBER *				
EXPIRATION DATE *	/ csc	What's this?		
NAME ON CARD *				
BILLING ADDRESS (LINE 1) *	40 Pacifica			
BILLING ADDRESS (LINE 2)				
сіту •	Irvine			
COUNTRY *	United States ~			
STATE / PROVINCE *	Alabama 🗸			
ZIP / POSTAL CODE *	92681			
	SAVE			
	CoreLogic			
	© 2018 Corelogic, Inc. All rights r	eserved.		
	Legal Privacy			

Please enter this Payment information when you initially configure Trestle to ensure there is no unnecessary interruption of payments or suspension of services for non-payment.

Also, be advised that the credit card you select for this service should have a sufficient credit limit to support the total fees you anticipate accumulating via Trestle.

<Top>

Connections

In short "Making Connections" is how Trestle transports your business forward.

In all cases, new Connections are initiated by you, the Technology Provider, when you wish to license listing data from a specific Multiple Listing Organization. The Connection process is designed to facilitate speed, accountability, transparency, and efficiency. Trestle supports the full life cycle pertaining to the Connection relationship, including contract generation, execution, and storage; ongoing access to listing content; as well as ongoing e-commerce processing for service fees.

Connection Manager

The main page of the Connection Manager displays all Connections and their status whether approved, pending, or declined. Connections are dictated by Product, feed type/delivery, and MLO combination.

CoreLogic	Trestle™	Connections	Products Account •	Help •						TP Demo Account
		Trestle	Acction Manager Connections empower you to view rations and Brokers helping you con			pany's connections	with the Multiple	Listing		
		м	Aultiple Listing Organizations			All			SEARCH	
		10	RECORDS PER PAGE			All		~	SEARCH	
			MULTIPLE LISTING ORGANIZATION / LOCATION	n.	PRODUCT 1	DATA FEED - DELIVERY	CONTRACT TYPE	CONTRACT STATUS	ORIGINATING ID	
			Northwest Louisiana Assn of REALTORS, Shreveport, LA		Homes4Sale	IDX - RETS	4 Party	A 2	NWLA	
			Central Virginia Regional MLS,		FAR INX	IDX Plue - RFTS	4 Party	A 1	CVR	

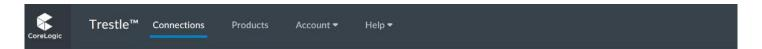
Within each connection, there will also appear contract statuses. A connection may be approved, but contracts will continue to be requested within that connection. The status of these corresponding contracts can be seen at a glance in the Connection Manager, and in more detail within Connection Details.

Connection Details

Click on the name of any MLO to navigate to the Connection Details. From Connection Details you can:

- **O** View details such as product name, connection status, and more.
- **O** Review fee breakdown of connection
- Review contracts. For multi-party contracts this is where additional contracts can be requested for an existing connection.
- **O** Message MLOs for any communications regarding your connection or contracts.

Connection Details

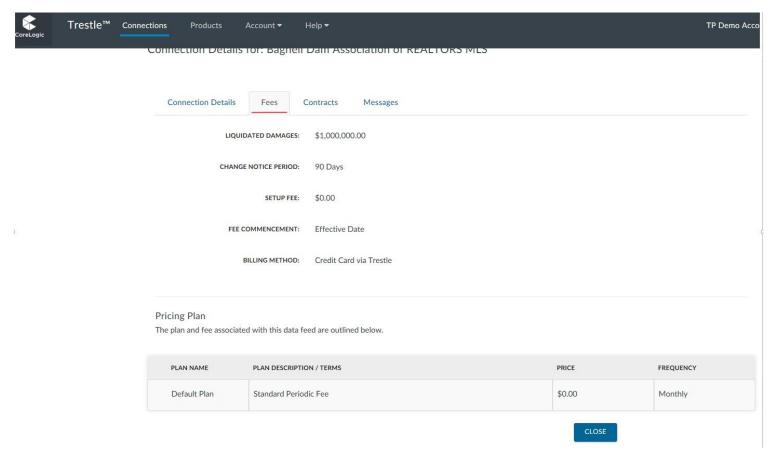


Connection Details for: Bagnell Dam Association of REALTORS MLS

Connection Details	Fees	Contracts	Messages
Mult	iple Listi	ing Organization:	Bagnell Dam Association of REALTORS MLS
			P.O. Box 318
			Lake Ozark, MO 65049
			(573) 348-4288
			cindy@bdar.net
PRODUCT	NAME:	Homes4Sale	
DATA	FEED:	IDX	
DELIVERY MET	THOD:	RETS	
CONNECTION STATUS / I	DATE :	Approved as of 12	2/3/2018
FEE COMMENCEMENT I	DATE :	Effective Date	

CLOSE

Fees



Contracts

From this section, all associated contracts will have information at a glance and actual contract can be viewed as well. In the case of multi-party contracts, additional contracts/signers can be requested from this screen as well.

preLogic	Trestle™	Connections	Products	Account 🕶	Help 🔻							TP Demo A
		Conne	ction Det	ails for: Bagnell	Dam	Associati	on of REALTORS M	LS				
		Co	nnection Deta	ails Fees (Contract	s Mes	sages					
		Add Con	Party Cor tract				All				SEARCH	
		BF	OKER	BROKER EMAIL		AGENT NAME	AGENT EMAIL		CONTRACT	EXECUTION DATE		
			hley schal	ashleypaschal83@gmail	l.com	jennifer campos	jcamposmarquez@corelog	ic.com	Approved	12/3/2018 8:21:15 PM		ONTRACT
		Showing	1 to 1 of 1 re	cords						CLOSE	Pre	evious 1 Next
										CLOSE		

Adding contracts

When adding another contract to an existing connection, it is interchangeably referred to as "adding signers" in Trestle. Once the "Add Contract" link has been selected, you'll have the option to manually enter signer information if known. Otherwise you can utilize our search function to give recommendations for signer information:

CoreLogic	Trestle™	Connections	Products	Account 🕶	Help 🔻				TP Dem
		Step 5 - 4	Additional Contra	act Signers					
				Signers Search for ad	ditional signers to be added	to this contract or	add signers manually.		
				"John, Doe, Re	ildcards - Asterisk "*" or Question				
		10 ~	RECORDS PER PAG	GE			SEARC	н	
		N	AME(MEMBER ID)	Li.	EMAIL		OFFICE	OSN 11	
		A	OMIN USER (jfre)	info@johnfarrell.com	(573) 348-2181	John Farrell Real Estate	LOO	Select
		BF	RUCE KARPEN (I	(arpenb)	bruce@johnfarrell.com	(641) 745-7885	John Farrell Real Estate	LOO	Select
		Cł	HERYL JOHNSO	N (cjohnson)	cheryl@johnsonrealty.com	(314) 726-3174	Johnson Realty Commercial Division	LOO	Select
		DI	BORA JOHNSC	N (johnsond)	johnsondl_2000@yahoo.com	(417) 588-5897	Parkview Real Estate Co. LLC	LOO	Select
		٨L	COB SKILES (jks	kiles)	jacob@johnfarrell.com	(573) 348-2181	John Farrell Real Estate	LOO	Select
		JC	HN CARTER (ca	joh)	johncarter@remax.net	(641) 676-3456	RE/MAX Pride, Inc.	LOO	Select
		JC) HN FARRELL (jo	ohn)	john@johnfarrell.com	(573) 348-2181	John Farrell Real Estate	LOO	Select

If you see the name of your signer, press select, and we'll input it into the signing page. This process can be skipped at any time and the information can be entered manually.

oreLogic	Trestle™	Connections	Products	Account 🕶	Help 🕶
			ct Homes4 Additional Contr		ell Dam Association of REALTORS MLS
				SIGNERS	
			BROKE	R FIRST NAME	ADMIN
			BROK	ER LAST NAME *	USER
			В	ROKER OFFICE *	John Farrell Real Estate
			BR	OKER OFFICE ID	5075830
			E	BROKER EMAIL *	info@johnfarrell.com
			LISTING DAT	A DISPLAY URL *	
			AGE	NT FIRST NAME	
			AG	ENT LAST NAME	
				AGENT EMAIL	
				AGENT ID	
					CANCEL PREVIEW CONTRACT

Once you've added all necessary information and signers, you can preview the contract and move forward as with any connection.

Adding a New Connection

To establish a new Connection entails a few simple steps. Sequentially, the steps are:

ο

Click the Add Connection button to initiate a new Connection.

CoreLogic	Trestle [™] Connections Products Accou	nt ▼ H	lelp 🔻					Pr	achi Jain -
Ti	onnection Manager estle Connections empower you to view and manage your com rganizations and Brokers helping you conduct business.	ipany's conn	nection	s with the Multiple Listing					
(ADD CONNECTION Multiple Listing Organizations Participating Broke	ers - Coming	; Soon						
	10 v RECORDS PER PAGE		All		~		SEARCH		
	MULTIPLE LISTING ORGANIZATION / LOCATION	PRODUCT	11	DATA FEED - DELIVERY	CONTRACT TYP	= 11	CONTRACT STA	ATUS 11	
	Click Add	to connect	your p	roduct to a Multiple Listing Org	ganization				
	No records to show							Previous	Next
			C	oreLogic'					
				nc. All rights reserved.					
		L	Legal	Privacy					

0

Select the Product you previously configured for which you wish to establish a Connection.

Trestle™	Connections	Products	Account 🔻	Help 🕶					Prachi Jain 🔻
Connect to a Step 1 - Select a pro		ing Organiz	ation						
10 v RECORD	S PER PAGE					Status - All 🗸 🗸		SEARCH	
PRODUCT				15					
HomeSold						SEL	LECT		
Magic Wic	lget					SEL	LECT		
Showing 1 to 2 of	2 records							Previous	Next
				Corel					
			© 2018	Corelogic, Inc. A	ill rights resen ivacy	ved.			

Click **Select** adjoining the Multiple Listing Organization from whom you wish to license listing data. Note that you can expand the number of Multiple Listing Organizations displayed on the page, filter the list by state, or search for a specific Multiple Listing Organization by name.

Step 2 - Select a Multiple Listing Organization			
10 v RECORDS PER PAGE	State:	S	SEARCH
MULTIPLE LISTING ORGANIZATION		11	
*****Austin MLS (SAMPLE DATA)*****, Irvine, CA			SELECT
*****SmartMLS (SAMPLE DATA)*****, Wallingford, CT			SELECT
DO NOT USE CoreLogic SMK Test, Knoxville, TN			SELECT
Alamance Multiple Listing Service, Burlington, NC			SELECT
Austin Board of REALTORS, Austin, TX			SELECT
Bagnell Dam Association of REALTORS MLS, Lake Ozark, MC			SELECT
BAREIS MLS, Santa Rosa, CA			SELECT
BIG BEAR ASSOCIATION OF REALTORS®, Big Bear Lake, CA			SELECT
Big Sky Country MLS, Bozeman, MT			SELECT
			SELECT



Review which Data Feeds are enabled by the Multiple Listing Organization, along with their corresponding fees and terms. Only enabled Data Feeds are available for you to Select. Click the **Select** button adjoining the specific Data Feed for which you wish to make a Connection.

10 v RECORDS PER PAGE						SEARCH
DATA FEED	1E	DELIVERY	SETUP FEE	FEE / PERIOD	ENABLED	
IDX - RESO DD 1.5		RETS	0.00	0.00 / Monthly	No	
IDX - RESO DD 1.5		API	0.00	0.00 / Monthly	No	
IDX Plus - RESO DD 1.5		API	0.00	0.00 / Yearly	Yes	SELECT
IDX Plus - RESO DD 1.5		RETS	0.00	0.00 / Monthly	Yes	SELECT
RESO DD 1.4 Certification		RETS	0.00	0.00 / Monthly	Yes	
RESO DD 1.5 Certification		RETS	0.00	0.00 / Monthly	Yes	
RESO Web API Certification		API	0.00	0.00 / Monthly	Yes	
Site License - RESO DD 1.5		API	0.00	0.00 / Monthly	No	
Statistics - RESO DD 1.5		RETS	0.00	0.00 / Monthly	No	
Statistics - RESO DD 1.5		API	0.00	0.00 / Monthly	No	
howing 1 to 10 of 12 records						Previous 1

0

- 0
- NOTE: In the event your Product is not already associated with that Data Feed, Trestle provides a warning, advising you to add the Data Feed to your Product via the Product Manager. Please ensure that your product is associated with that data feed. You won't be able to successfully set up a connection without it.

CoreLogic Trestle™ Connectio	ons Products	Account v Help v		Prachi Jain 🔻
Connect HomeSold to Step 4 - Review fees	*****Austin MLS	(SAMPLE DATA)*****		
A		uct HomeSold is not currently co d this data feed to your product in	Plus - RESO DD 1.5 (RETS) d:	ata
LIQUIDATED DAMAGES: \$	\$0.00			
CHANGE NOTICE PERIOD: 9	90 Days			
SETUP FEE: \$	\$0.00			
Pricing Plan The plan and fee associated wi	ith this data feed are out	lined below.		
PLAN NAME	PLAN DESC	CRIPTION / TERMS	PRICE	FREQUENCY
Standard	Pricing fo	r Data Feed	\$0.00	Monthly
		CANCEL P CoreLo © 2018 Corelogic, Inc. All		

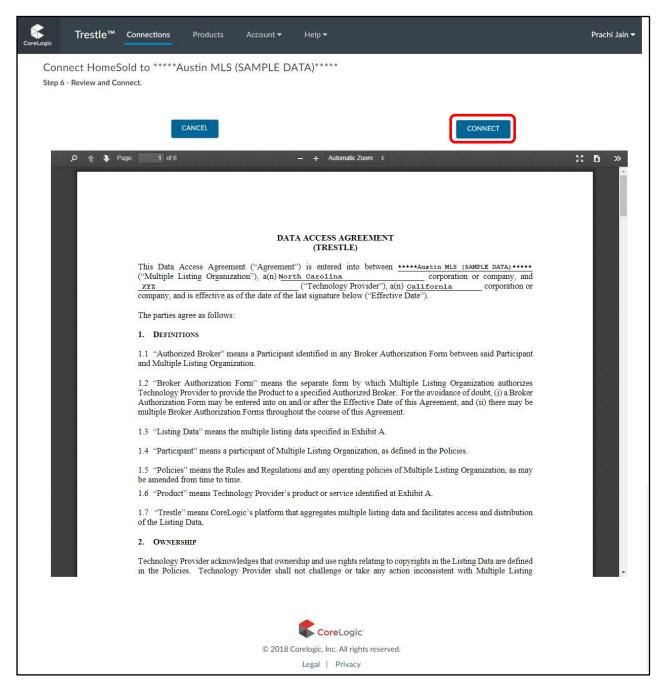
ο

Click Preview Contract for selected Data Feed if you wish to inspect the data license itself.

Trestle™ Connec	ctions Pri	oducts Account -	Heip 🔻		Prachi Jain 🔻
Connect HomeSold Step 4 - Review fees	to *****Au	stin MLS (SAMPLE	DATA)*****		
LIQUIDATED DAMAGES:	\$0.00				
CHANGE NOTICE PERIOD:	90 Days				
SETUP FEE:	\$0.00				
Pricing Plan The plan and fee associated	d with this data	feed are outlined below.			
PLAN NAME		PLAN DESCRIPTION / TERM	s	PRICE	FREQUENCY
Standard		Pricing for Data Feed		\$0.00	Monthly
			NNCEL PREVIEW CONTRACT		

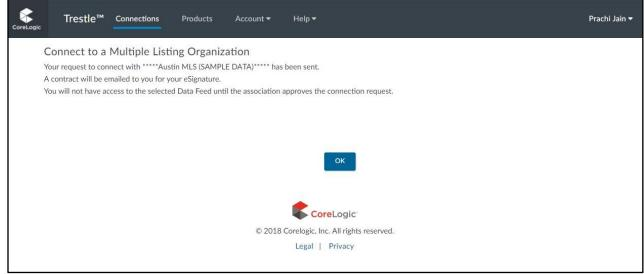
Click **Connect** if the data license agreement is satisfactory and you wish to proceed.

Ο



0

Once you click Connect, your request will be sent to the MLO and a contract will be emailed to you for eSignature.



• These simple steps enable to you initiate a Connection with a Multiple Listing Organization with speed and assurance.

E-Signature Processing

A moment after you initiate a Connection, Trestle automatically emails an e-signature ready copy of the contract to the Signor identified for your company during the Trestle subscription process. Then, after the Signor for your company has e-signed the agreement, it is automatically emailed to the designated individual within the corresponding Multiple Listing Organization for his or her countersignature.

Authentisign	Progress: 0%		Start	Reject	
Authentisign ID: FE18AFF6-2F56-4DA3-94DF-7189A13316A6			Q	ZOOM	
	DATA ACCESS AGREEMENT (TRESTLE)		B	Page (1 of	6)
("Multiple Listing Organization"), a(n)	ment") is entered into between North Carolina ("Technology Provider"), a(n) Californi of the last signature below ("Effective Date").	oration or company, and	**	Options	
The parties agree as follows:	in the may signature events (interarte plate).		?	Help	
1. DEFINITIONS					
 1.1 "Authorized Broker" means a Partic and Multiple Listing Organization. 	ipant identified in any Broker Authorization Form	between said Participant			
Technology Provider to provide the Production	ns the separate form by which Multiple Listing uct to a specified Authorized Broker. For the avoid on and/or after the Effective Date of this Agreem oughout the course of this Agreement.	ance of doubt, (i) a Broker			
1.3 "Listing Data" means the multiple li	sting data specified in Exhibit A.				
1.4 "Participant" means a participant of	Multiple Listing Organization, as defined in the Po	blicies.			
1.5 "Policies" means the Rules and Reg be amended from time to time.	ulations and any operating policies of Multiple List	ting Organization, as may			
1.6 "Product" means Technology Provid	ler's product or service identified at Exhibit A.				
 1.7 "Trestle" means CoreLogic's platfor of the Listing Data. 	m that aggregates multiple listing data and facilitat	tes access and distribution			
2. Ownership					
	ownership and use rights relating to copyrights in the shall not challenge or take any action inconsiste the Listing Data.				
3. LICENSE AND PERMITTED USE					
Technology Provider a non-exclusiv	and conditions of this Agreement, Multiple Listii e, non-transferable, non-sublicensable, limited licer conditions of this Agreement. There are no im granted herein are reserved.	nse to use the Listing Data			
	gy Provider shall comply with the Policies at all t ies and this Agreement, the Policies shall govern.	times. In the event of any			
3.3 <u>Permitted Use</u> . Technology Provide Technology Provider may provide the	her is authorized to use the Listing Data in conr the Product to (select one):	nection with the Product.			

<u>PLEASE NOTE:</u> The e-signature process is sequential in that the contract is not emailed to the Multiple Listing Organization until your company has applied its e-signature.

The invitations to e-sign are sent by our e-signature provider, Authentisign. Each email includes a link to a page, as pictured above, through which each recipient completes the signing process.

During the e-signature phase, the status appearing on the Connection Manager clearly describes the signing status. It reflects **Pending** if the contract is awaiting Technology Provider or Multiple Listing Approval and e-Signature.

Shortly after the contract is executed by the Multiple Listing Organization, the Connection Manager will be updated to display that the Connection is **Approved**

Data Feed Inception

If the Connection is approved and not subject to a 3-way agreement, the data feed is promptly and automatically enabled.

If the Connection is subject to a 3-way agreement, no data will be accessible until one or more Brokers have provided their authorization via Trestle.

It is important to recognize that the Data Feeds via Trestle are unified across Multiple Listing Organizations. For example, a newly minted Connection for an IDX RETS Data Feed via Trestle will be added into our existing IDX RETS feed, should one have been previously established through earlier Trestle Connections.

Declined Connections

A signor from your company may reject a data access agreement during the e-signing process. In that case, the Connection status displayed by Trestle will be **Declined – Technology Provider**.

A Multiple Listing Organization may also Reject or Decline a Connection with your company or product via Trestle. In that case, the Connection status displayed by Trestle will be **Declined – Multiple Listing Organization**. In the event they do so, please contact the Multiple Listing Organization directly for further information.

<Top>

Transport Mechanisms

Two transport APIs enable solutions to connect, request, and consume data feeds. The mechanisms are:

- The WebAPI, a RESTful API based on the Real Estate Standards Organization's (RESO) WebAPI 1.7 specification and OData 4.0 □
- O The RESO Real Estate Transaction Standard (RETS) API, an older API based on the RESO RETS 1.8 specification.□

Both transport mechanisms return data based upon RESO Data Dictionary 1.5 schema specification at the time of this publication. Support for 2.0 and future versions will be included as the standards evolve, and new versions are ratified by RESO.

Rather than provide extensive documentation for these standards directly herein, Technology Providers are encouraged to review the documentation directly on the RESO site; a great deal of time and care has gone into the creation of these standards, and the support information regarding their purpose and use is best viewed at the source.

- O WebAPI v. 1.7 documentation: <u>https://www.reso.org/reso-web-api/</u>D
- O RETS 1.8 documentation: https://www.reso.org/specifications/
- O RESO Data Dictionary documentation: <u>https://www.reso.org/data-dictionary/</u>D

Both transport mechanisms require client software to connect, authenticate, and query the underlying Trestle data sources. There are multiple clients available for download for free or for a license fee; further, reference implementations and documentation can be found on reso.org if you choose to develop your own client. CoreLogic recommends RETS Connector (<u>http://retsconnector.com</u>) for use with the RETS API.

Web API

Connection

The WebAPI uses a variation of the OAuth2 specification [RFC-6749] for generating request authorization. To initiate:

1. Make a POST request to https://api-trestle.corelogic.com/trestle/oidc/connect/token with the following request body:

scope=api&client_secret=[secret]&grant_type=client_credentials&client_id=[client id]

Replace the [secret] and [client id] parameters with the values you entered via the Trestle Product Manager.

```
2. The response contains an OAuth2 authorization response in the form:
{
    "access_token": "[ACCESS TOKEN]", "expires_in": 3600,
    "token_type": "Bearer"
}
```

Note - The WebAPI authorization does not currently support token refresh.

Service Model

The service model for the WebAPI can be accessed via a GET request to: *https://apiprod.corelogic.com/trestle/odata/\$metadata* (authorization is required).

Search

Search requests are made via the OData **\$filter** parameter. **\$filter** queries use the syntax described in section **11.2.5.1.1** of the OData specification, along with <u>examples</u>. To initiate a search request:

- Make a GET request to https://api-trestle.corelogic.com/trestle/odata/[model name] ?\$filter=[query] The [model name] should be replaced with a model exposed in the service model, and [query] replaced with a valid \$filter query.
- 2. The response will be a JSON object Notes:
 - No string functions are currently implemented.
 - The additional system query options currently available are \$top, \$count, and \$select.

RETS

RETS Sample Search Query

https://api-trestle.corelogic.com/trestle/RETS/Search?SearchType=Property&Class= PROPERTY&QueryType=DMQL2&Limit=20&Format=COMPACT&Query=(ModificationTimestamp=TODAY % 2B),(MIsStatus=A,X,W,I)

Basic Search Arguments

SearchType=Property

This designates the Resource to search and for this example the Property resource is desired.

&Class=PROPERTY

This designates the Class to search and in this example Property is the only Class in the Property Resource

&QueryType=DMQL 2

This designates the RETS query language as DMQL2 and is the advised query language from the standard

&Limit=20

This designates the maximum number of records to return to the client for the request

&Format=COMPACT

This designates that the client wants records returned using the COMPACT data format. This is the advised format to use.

&Query=(ModificationTimestamp=2016-01-01%2B),(MIs Status=E xpired),(ListPrice=200000-300000)

The Query argument designates the search criteria to use for the request. The following covers how to use fields of different types and logical operations using the DMQL2 query language.

Query Fields by Data Type

Integer

For fields that represent an Integer value such List Price below, the number must be non-negative and have no decimal points. (ListPrice=200000),

Integers may also be searched using less than, greater than, and range values as follows below. (ListPrice=300000-), (ListPrice=200000+), (ListPrice=200000-300000),

Please note that the '+' symbol must be URL encoded as '%2b' or it will not be recognized.

Integer Example: https://api-trestle.corelogic.com/trestle/RETS/Search?SearchType=Property&Class= PROPERTY&QueryType=DMQL2&Limit=20&Format=COMPACT&Query=(ListPrice=200000-300000)

Decimal

For fields which represent a Decimal value such as Lot Size Acres below, the number must be non-negative and only have as many decimal points as the field Precision in the metadata. For the following example the Precision is 3.

(LotSizeAcres=0.171),

Decimal value may also be searched using less than, greater than, and range values as follows below. (LotSizeAcres=0.201-), (LotSizeAcres=0.101+), (LotSizeAcres=0.101-0.201), Please note that the '+' symbol must be URL encoded as '%2b' or it will not be recognized.

<u>Decimal Example:</u> https://api-trestle.corelogic.com/trestle/RETS/Search?SearchType=Property&Class= PROPERTY&QueryType=DMQL2&Limit=20&Format=COMPACT&Query=(LotSizeAcres=0.101-0.201)

Date Time

For fields that represent a Date and Time value the format is represented as YYYY-MM- DDTHH:MM:SS where the 'T' is literal. (ModificationTimestamp=2016-01-01%2B),

Date Time Example: https://apitrestle.corelogic.com/trestle/RETS/Search?SearchType=Property&Class= PROPERTY&QueryType=DMQL2&Limit=20&Format=COMPACT&Query=(ModificationTimestamp=2016-0101%2B)

Boolean

For fields that represent a boolean True or False value, the format is represented as Y or N in the criteria.

(GarageYN=Y) **Boolean Example:** https://api-trestle.corelogic.com/trestle/RETS/Search?SearchType=Property&Class= PROPERTY&QueryType=DMQL2&Limit=20&Format=COMPACT&Query=(GarageYN=Y)

String

For fields that represent free form text the value may be searched using a literal string or wildcards. (ListAgentURL=*realestate*) String Example: https://apitrestle.corelogic.com/trestle/RETS/Search?SearchType=Property&Class= PROPERTY&QueryType=DMQL2&Limit=20&Format=COMPACT&Query=(ListAgentURL=*realestate*)

Lookup

For fields that represent a single value selected out of a set of possible values, a Lookup, the value used must match one of the possible values from the field metadata. (MIsStatus=Expired) Lookup Example: https://api-trestle.corelogic.com/trestle/RETS/Search?SearchType=Property&Class= PROPERTY&QueryType=DMQL2&Limit=20&Format=COMPACT&Query=(MlsStatus=Expired)

Multiple Selection Lookup

For fields that represent one or more values selected from a set of possible values, a Lookup- Multi, the value or values used must match one of the possible values from the field metadata. (PoolFeatures=|P,Q)

Multiple Selection Example: https://apitrestle.corelogic.com/trestle/RETS/Search?SearchType=Property&Class= PROPERTY&QueryType=DMQL2&Limit=20&Format=COMPACT&Query=(PoolFeatures=|P,Q)

Query Logical Operations

To combine two criteria together into a single query statement, use the AND operator. This may be represented as 'AND' or ',' in the guery string as follows. (ModificationTimestamp=2016-01-01%2B),(MIsStatus=Expired) (ModificationTimestamp=2016-0101%2B)AND(MIsStatus=Expired)

To separate two criteria into separate statements, use the OR operator. This may be represented as 'OR' or '|' in the query string as follows.

(GarageYN=Y)OR(PoolFeatures=|P,Q) (GarageYN=Y)|(PoolFeatures=|P,Q)

To exclude specific criteria values, use the NOT operator. This may be represented as 'NOT' or '~' in the query string as follows. NOT(MIsStatus=Expired) ~(MIsStatus=Expired)

Query statements can be grouped as needed using parentheses as follows. NOT(MIsStatus=Expired) AND ((ModificationTimestamp=2016-01-01%2B) AND ((GarageYN=Y)OR(PoolFeatures=|P,Q)))

Please Note: The spaces above are for clarity only and should not be used in practice.

Examples

Additional search examples follow:

https://api-trestle.corelogic.com/trestle/RETS/Search?SearchType=Property&Class= PROPERTY&Query=(ModificationTimestamp=2016-01-01%2B)&QueryType=DMQL2&Limit=20&StandardNames=1&Format=COMPACT https://apitrestle.corelogic.com/trestle/RETS/Search?SearchType=Property&Class= PROPERTY&Query=(ModificationTimestamp=2016-01-01%2B),(ListingStatus=Expired) &QueryType=DMQL2&Limit=20&StandardNames=1&Format=COMPACT

https://api-trestle.corelogic.com/trestle/RETS/Search?SearchType=Property&Class= PROPERTY&Query=(ModificationTimestamp=2016-01-01%2B),(ListingStatus=Expired),(ListPrice=200000-300000)&QueryType=DMQL2&Limit=20&StandardNames=1&Format=COMPACT

https://api-trestle.corelogic.com/trestle/RETS/Search?SearchType=Property&Class= PROPERTY&Query=(ModificationTimestamp=2016-01-01%2B),(ListingStatus=Expired),(ListPrice=200000-300000),(GarageYN=Y)&QueryType=DMQL2&Limit=20&StandardNames=1&Format=COMPA CT

https://api-trestle.corelogic.com/trestle/RETS/Search?SearchType=Property&Class= PROPERTY&Query=(ModificationTimestamp=2016-01-01%2B),(ListingStatus=Expired),(ListPrice=200000-300000),(GarageYN=Y),(FA_Pool=|P,Q)&QueryType=DMQL2&Limit=20&StandardNames=1&F ormat=COMPACT

https://api-trestle.corelogic.com/trestle/RETS/Search?SearchType=Property&Class= PROPERTY&Query=(ModificationTimestamp=2016-01- 01%2B),(ListingStatus=Expired),(ListPrice=200000-300000),(GarageYN=Y),(FA_Pool=|P,Q),(ListAgentURL=*realestate*)&QueryType=DMQL2&Li mit=20&StandardNames=1&Format=COMPACT

https://api-trestle.corelogic.com/trestle/RETS/Search?SearchType=Property&Class= PROPERTY&Query=(ModificationTimestamp=2016-01-01%2B),(ListingStatus=Expired),(ListPrice=200000-300000),(GarageYN=Y),(FA_Pool=|P,Q),(ListAgentURL=www.*)&QueryType=DMQL2&Limit=2 0&StandardNames=1&Format=COMPACT

© 2023 CORI	ELOGIC
-------------	--------

PROPRIETARY INFORMATION OF CORELOGIC.

Page 44 of 45

Data Feeds

Trestle has the following data feeds available:

- Basic Feed with minimal restrictions, intended for MLO customization
- IDX –Supports the latest RESO Data Dictionary standard of On Market data (Active, Pending and Active w/Contract status)
- IDX Plus Supports the latest RESO Data Dictionary standard of On Market data and up to 7 years of Off-Market data (Active, Pending, Active w/Contract, and Sold statuses (and the selling information that goes with the sold status, like Close Date, Selling Agent, Selling Co-Agent and Selling Office)
- VOW All status /MLS data (on market, up to 7 years of off market, expired, withdrawn)
- Back Office for Technology Providers Back Office Feed for Technology Providers to manage on behalf of a Broker(s)
- Broker Data Feed The aggregated feed for Brokers. Includes the brokerage's on and off-market data, plus roster. Compliant with NAR Participant Data Access policy
- Statistics At the discretion of the MLS, updated to have all fields (active, pending, sold, withdrawn, expired...) this feed does not have photos
- Roster Only Membership ONLY data (Office and Agent data)
- Sample Data feed MLOs Sold/Closed listing from 2016, with 1-stock photo
- Matrix RETS
- Trestle Direct Web API to Matrix

Please note that the IDX, IDX Plus and VOW Data Feeds are provided for purposes of RESO certification; one for the Data Dictionary and one for Web API certification.

Your Feedback Wanted

Your feedback has an impact on setting product priorities!

As always, please contact <u>Trestle Support</u> with any feature requests, bug reports, or any other idea that would make your business more productive or easier to operate.

Thank you. CoreLogic

© 2023 CORELOGIC

PROPRIETARY INFORMATION OF CORELOGIC.

Page 45 of 45